Absence of Kinetic Effects in Reaction-Diffusion Processes in Scale-Free Networks

Lazaros K. Gallos and Panos Argyrakis

Department of Physics, University of Thessaloniki, 54124 Thessaloniki, Greece (Received 11 October 2003; published 2 April 2004)

We show that the chemical reactions of the model systems of $A + A \rightarrow 0$ and $A + B \rightarrow 0$ when performed on scale-free networks exhibit drastically different behavior as compared to the same reactions in normal spaces. The exponents characterizing the density evolution as a function of time are considerably higher than 1, implying that both reactions occur at a much faster rate. This is due to the fact that the discerning effects of the generation of a depletion zone (A + A) and the segregation of the reactants (A + B) do not occur at all as in normal spaces. Instead we observe the formation of clusters of A (A + A reaction) and of mixed A and B (A + B reaction) around the hubs of the network. Only at the limit of very sparse networks is the usual behavior recovered.

DOI: 10.1103/PhysRevLett.92.138301

PACS numbers: 82.20.-w, 05.40.-a, 89.75.Da, 89.75.Hc

The model bimolecular chemical reactions of the A +A and A + B types have been heavily studied since the pioneer work of Ovchinnikov and Zeldovich [1], postulating a behavior drastically different than the mean-field predictions, especially in low dimensions and in fractal structures. These were verified additionally by numerical simulations, which showed pictorially the dominating effect in these two systems, i.e., the generation of the depletion zone for the A + A type shown by Torney and McConnell [2], and the spatial segregation of the two types of reactants in the A + B type shown by Toussaint and Wilczek [3]. In the past 20 years a large number of works extended these initial ideas and explained in detail how these effects come about, showed the existence of several temporal regimes, explained the crossovers between the early-time and long-time behavior, and a wealth of other information, rendering these systems as some of the most heavily studied systems of interacting particles [4].

Classically, the mean-field prediction for the density ρ of the surviving particles in A + A and equimolar A + B type reactions is

$$\frac{1}{\rho} - \frac{1}{\rho_0} = kt^f,\tag{1}$$

where f = 1, k is the rate constant, and ρ_0 is the particle density at t = 0. In nonclassical kinetics, though, an "anomalous" behavior has been observed. In a space with dimensionality d the exponent $f = d/d_c$ for $d \le d_c$, and f = 1 for $d > d_c$. The upper critical dimension d_c equals 2 for A + A, and $d_c = 4$ for A + B. Similarly, anomalous behavior has been observed when the diffusion-reaction process takes place on different geometries, such as on fractals [5] where $f = d_s/d_c$, or on dendrimer structures [6]. In all these cases the limiting value of the exponent is f = 1, valid even in infinite dimensions.

In this Letter we study reactions of the $A + A \rightarrow 0$ and $A + B \rightarrow 0$ types taking place on scale-free networks. Networks of this type have been recently found to characterize a wide range of systems in nature and society [7,8], including the Internet, the World Wide Web, chemicals linked via chemical reactions, sexual contacts, ecological systems, etc. The term scale-free refers to the absence of a characteristic scale in the connectivity of the nodes comprising the network. Thus, each node of the system has k links to other nodes in the system with a probability

$$P(k) \sim k^{-\gamma},\tag{2}$$

where γ is a parameter characteristic of the structure of the network. Although these systems are very large their diameter is usually small, a property which is usually referred to as the "small-world effect." The topology of such a network is quite complex and leads to a drastically different behavior for the above mentioned chemical reactions.

Because of the different structure, as compared to lattices, it is of interest to examine a reaction-diffusion process on a scale-free network and observe the evolution of the two major effects, i.e., generation of the depletion zone and segregation of the reactants. Actual situations could involve a virus-antivirus reaction of the Internet or epidemics in a social network. Thus, we performed Monte Carlo calculations of these model systems on a scale-free network and monitored the usual parameters, i.e., density as a function of time, and the exponent f [Eq. (1)].

A scale-free network is constructed as follows. For a given γ value we fix the number of nodes $N = 10^6$, and we assign the degree k (number of links) for each node by drawing a random number from a power-law distribution $P(k) \sim k^{-\gamma}$. We do not impose any cutoff value for the maximum nodes connectivity, so that k can assume any value in the range [1, N]. We then randomly select and connect pairs of links between nodes that have not yet reached their preassigned connectivity and have not already been directly linked to each other. Finally, we isolate the largest cluster formed in the network. This is identified via a burning algorithm; i.e., we start from a

randomly chosen node, assign an index i to it, and "burn" all of its neighbors, by assigning the same index i to them. The process repeats iteratively and when there are no more neighbors to be burnt in this cluster, a new nonburnt node is chosen again, an index i + 1 is assigned to it, etc., until all nodes have been visited with this process. The largest cluster can now be easily identified by counting the number of nodes with the same index.

The reaction mechanism is similar to the one routinely used in the literature for the case of regular lattices. For the $A + A \rightarrow 0$ reaction, an initial fraction of the nodes ρ_0 of the largest cluster is randomly chosen. These nodes are occupied by A particles. One particle is chosen at random and the direction of its move is also chosen at random with equal probability to one of its neighbor sites (nodes directly linked to its present position). The total time advances by 1/N. If this node is already occupied by another particle the two A particles are annihilated; otherwise the particle is moved to the new node. For the $A + B \rightarrow 0$ reaction, an equal initial fraction ρ_0 of A and B particles are randomly placed on the network. Particles move using the same algorithm described above, but now when a particle tries to move to a node where a particle of the same type resides the move is not allowed, although the time advances. When an A particle encounters a *B* particle these two particles annihilate. We monitor the population of particles as a function of time.

In Fig. 1 we present the evolution of the particle concentration as a function of time for the (a) A + A and (b) A + B reactions. Results for networks with different γ values are presented, where γ ranges from 2 to 3.5, representing a varying degree of node connectivities (from dense to sparse networks). As we can see, the curves follow power-law behavior with two distinct regimes. In all cases, there exists a crossover between the early-time regime and the asymptotic limit. The location of the crossover point increases with γ . For $\gamma = 2$ the crossover takes place as early as 10 steps or less, while for $\gamma = 3.5$ it is of the order of 1000 steps. The reaction rate, also, is much faster for lower γ values, with the concentration falling to 10^{-4} in only 50 steps for $\gamma = 2$, for both types of reaction. In Fig. 1(b) and for $\gamma = 3$ we also give results for smaller networks ($N = 10^4$ and $N = 10^5$), in order to ascertain that there are no finite-size effects for the calculation of the asymptotic slopes.

These observations are in contrast with reaction schemes on regular lattices. This can be clearly seen in the calculation of the asymptotic slopes for the curves of Fig. 1. These slopes [corresponding to the exponent f of Eq. (1)] are presented in Fig. 2, as a function of γ . There is a small difference between the slopes of the A + A and A + B types (with the latter slightly larger), but in all cases the slope is greater than 1. The exponent f can acquire very large values (f = 2.75 for $\gamma = 2$) and is a monotonically decreasing function of γ . As already stated, on all other geometries studied in the literature,

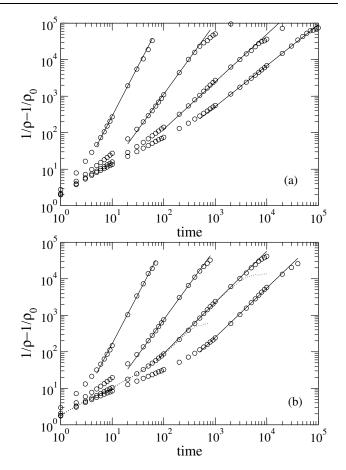


FIG. 1. Plots of the reaction progress $1/\rho - 1/\rho_0$, as a function of time for (a) the $A + A \rightarrow 0$ reaction and (b) the $A + B \rightarrow 0$ reaction on scale-free networks of (left to right) $\gamma = 2.0, 2.5, 3.0, \text{ and } 3.5$. The initial density was $\rho_0 = 0.5$ and $\rho_0 = 0.25$, respectively. All results correspond to networks of $N = 10^6$ nodes, except for the dotted lines in (b), where we present results for systems of $N = 10^4$ and 10^5 nodes. The symbols represent the simulation data, while continuous lines are the asymptotic best-fit lines.

the exponent f is lower than 1, while on scale-free networks we see that the value f = 1 is reached only asymptotically for networks with large γ .

In order to understand the spatial distribution of the particles, we calculate the number of close contacts they form (we consider a close contact as the existence of a link between two network nodes). In the case of the A + A reaction, for fixed time, we measure the fraction Q_{AA} defined as the number of contacts N_{AA} between A particles over the total possible number of contacts, i.e.,

$$Q_{AA} = \frac{N_{AA}}{N(N-1)}.$$
(3)

The value of $Q_{AA} = 1$ corresponds to the extreme case of all particles forming one cluster, while a decrease of this value indicates the existence of a depletion zone (particles are placed apart from each other). In Fig. 3(a)

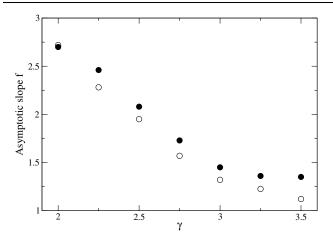


FIG. 2. Asymptotic reaction rates (slopes of the lines in Fig. 1), as a function of γ , for the $A + A \rightarrow 0$ reaction (open symbols) and the $A + B \rightarrow 0$ reaction (filled symbols).

we calculate the fraction Q_{AA} for different networks as a function of time. When $\gamma = 2$ or 2.5 a depletion zone initially forms, but immediately the number of contacts increases with time. Most of the particles are clustered in a small region and as time advances this clustering increases, i.e., particles continue to gather in positions close to each other, in the vicinity of the most connected nodes (hubs). This is in striking contrast to the well-established formation of a depletion zone on regular lattices. For $\gamma = 3$ we can see that the number of contacts remains almost constant with time, while for $\gamma = 3.5$ we can recover the formation of the usual depletion zone, where the number of contacts decreases monotonically with time.

Similar conclusions are found for the A + B reaction [Fig. 3(b)]. In this case we measure the number of contacts between unlike particles compared to the number of contacts between particles of the same type. We use the ratio Q_{AB} defined as [9]

$$Q_{AB} = \frac{N_{AB}}{N_{AA} + N_{BB}}.$$
(4)

The value of Q_{AB} tends to 0 when segregation of like species is formed, while it tends to a value of 1 when complete mixing of A and B occurs. When $\gamma = 2$ there is clearly no segregation of like particles, even at early times, but both A and B particles mix together. For $\gamma =$ 2.5 and $\gamma = 3.0$ there are hints of segregation, since the number of unlike particle contacts decreases compared to like particle contacts, but soon particles start to aggregate. The time needed for the transition to mixing and the extent of the depletion zone both increase with increasing γ . At $\gamma = 3.5$ the classical picture with a clear segregation of particles reappears, where like particles gather in clusters with a scarce presence of unlike particles at all times.

This peculiar behavior can be attributed to the structural characteristics of the scale-free networks. Such

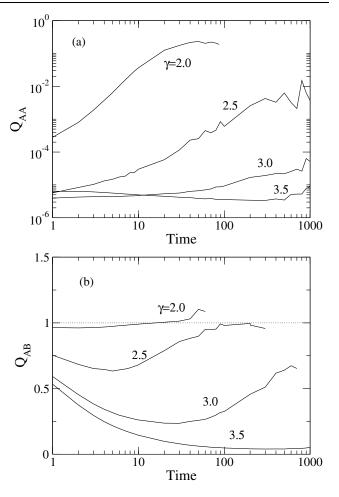


FIG. 3. (a) A + A reaction: percentage Q_{AA} of contacts between A particles over the total number of possible contacts $N_{AA}/N(N-1)$ as a function of time. (b) A + B reaction: percentage of AB contacts over (AA + BB) contacts as a function of time. The line at $Q_{AB} = 1$ corresponds to complete mixing. The γ values are as marked.

networks are known to heavily rely on the existence of hubs, which are nodes with a large number of connections. Moreover, such networks have been shown to have an extremely small diameter, of the order $\ln(\ln N)$ [10]. These two factors can explain the results of the present work. The small diameter of the network causes the majority of the particles to be at a close distance to each other, and most of the nodes can reach a hub through a small number of links. Thus, we expect that diffusion will very soon bring the particles close to each other, and they will react within a short period of time. This is indeed the case of Fig. 1, where we can see that the process ends rapidly. The importance of the hubs diminishes as we increase γ , since now nodes are less connected to each other, and the familiar notions of depletion zones and segregation are restored for $\gamma = 3.5$. One can picture this process as a biased walk of the particles towards the hubs, where the probability of encounter of another

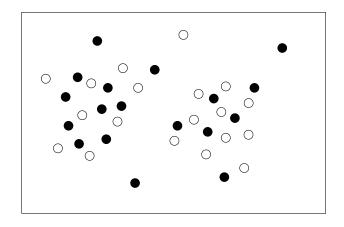


FIG. 4. Lattice analog pictorial of the particles configuration in space for the $A + B \rightarrow 0$ reaction. Notice that particles of different kinds gather in the same region, in the close vicinity of the hubs.

particle is much higher than in the case of a regular lattice walk.

These concepts correspond to the idea of continuous mixing. For the A + A reaction and low γ values there exists no depletion zone. This is due to the fact that neighboring A particles annihilate initially in a very fast rate, but as time advances the diffusion of the A particles brings them close to the hubs, which dominate the structure. Thus, there are always pairs of A close to each other (absence of depletion). For larger γ values, i.e., when the networks are more sparse, the connectivity of the hubs diminishes, and the regular result of a depletion zone is reproduced.

In Fig. 4 we present a lattice analog pictorial of the A + B case. Although unlike particles that were close at t = 0 have been annihilated, at longer times there is still no segregation, since all particles, independently of their type, move towards the hubs. We thus have the formation of clusters made of A and B particles, which are located close to the hubs. This means that A and B particles are always mixed because of the underlying structure and the reaction advances at a constant rapid rate. We have indeed verified in our simulations that the majority of the anni-

hilation reactions take place on the hubs. Notice also that diffusion on scale-free networks is non-Markovian, since the walk depends on the exact particle location, due to the largely varying connectivity of the nodes.

A similar situation is encountered in another system, that of Lévy walks, where it was observed that the rare long-distance jumps break the formation of the segregated regions, acting in effect like a stirring mechanism [11,12].

Summarizing, we have presented evidence that reaction-diffusion processes in scale-free networks are different in their nature compared to lattice models, exhibiting rapid reaction rates (f > 1). This is due to the small diameter of the networks and the existence of the hubs. These differences are more pronounced in compact networks of low γ values, while for sparse networks, e.g., $\gamma \geq 3.5$, the behavior is the same as for regular lattices.

- A. A. Ovchinnikov and Ya. B. Zeldovich, Chem. Phys. 28, 215 (1978).
- [2] D.C. Torney and H. M. McConnell, J. Phys. Chem. 87, 1941 (1983); Proc. R. Soc. London A 387, 147 (1983).
- [3] D. Toussaint and F. Wilczek, J. Chem. Phys. 78, 2642 (1983).
- [4] D. ben-Avraham and S. Havlin, *Diffusion and Reactions in Fractals and Disordered Systems* (Cambridge University Press, Cambridge, 2000).
- [5] S. Havlin and D. ben-Avraham, Adv. Phys. **36**, 695 (1987).
- [6] P. Argyrakis and R. Kopelman, Chem. Phys. 261, 391 (2000).
- [7] R. Albert and A.-L. Barabasi, Rev. Mod. Phys. 74, 47 (2002).
- [8] S. N. Dorogovtsev and J. F. F. Mendes, Adv. Phys. 51, 1079 (2002).
- [9] J. S. Newhouse and R. Kopelman, J. Phys. Chem. 92, 1538 (1988).
- [10] R. Cohen and S. Havlin, Phys. Rev. Lett. 90, 058701 (2003).
- [11] G. Zumofen and J. Klafter, Phys. Rev. E 50, 5119 (1996).
- [12] G. Zumofen, J. Klafter, and M. F. Shlesinger, Phys. Rev. Lett. 77, 2830 (1996).